

Every once in a rare while comes along an address where all good things coincide.

PRESTIGE of a Cluny Park address.

LUXURY in 52 exclusive condominium units.

VIEWS of Singapore Botanic Gardens.

DESIGN crafted by award-winning SCDA Architects.

FACILITIES to indulge in.

QUALITY lifestyle brands.

CONNECTIVITY via neighbouring MRT.

CONVENIENCE of abundant amenities.

An address in a league of its own.

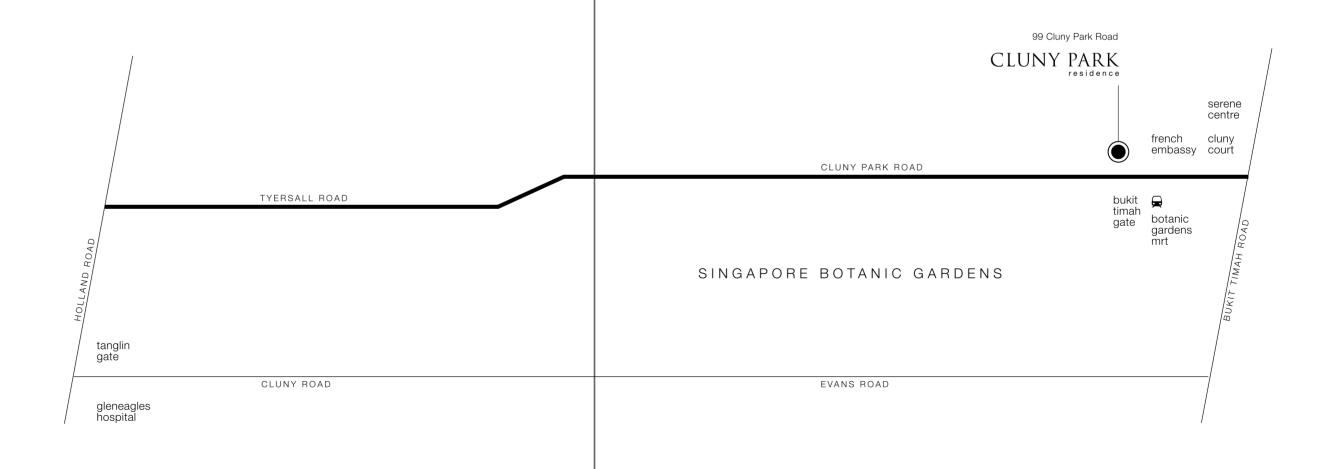
Not merely wishful thinking,
but the realisation of your dream home.



Where the grass is truly greener.



Located along Cluny Park Road in the prime Bukit Timah district, Cluny Park Residence is distinguished as the only condominium development within a quiet enclave of good class bungalows. Here, you can look across the Singapore Botanic Gardens towards the city, and step out of your front door into a vibrant, wellestablished neighbourhood that has all the amenities you need: Cold Storage supermarket, banks, specialty stores, clinics, cafes, pubs and bistros; gourmet eateries such as Au Jardin Les Amis, La Petite Cuisine and Casa Verde; a string of Singapore's most sought-after schools including Nanyang Primary School, Singapore Chinese Girls' School and Hwa Chong Institution; and the French Embassy next door. Best of all, with Botanic Gardens MRT station literally just across the road, the entire island is your oyster.



In the hands of internationally acclaimed SCDA Architects, the design of Cluny Park Residence can be alikened to that of a bespoke piece of furniture, precisely moulded into a canvas for a modern lifestyle. Think of an armchair, its shape comfortably contoured to the curves of one's back, its sumptuous fabric heightening one's sense of comfort and ease, its intricate stitching enhancing aesthetic appeal.

Similarly, units at Cluny Park Residence are imbued with thoughtfulness in design that goes beyond dimensions. Private entrance foyers for each unit. Rooms perfectly angled to catch just the right amount of light. Windows that frame green views intended to make your day. Intimate corners envisaged as favourite nooks for relaxing with a book. Spaces conceived for restfulness, or imagined filled with family and friends. A home that feels exquisitely shaped for you.



Luxury living immersed in nature.

The truth is in the details. From the premium quality finishes to the world-leading brands of home fittings and appliances in kitchens, bedrooms and bathrooms, every unit showcases form and function in effortless equilibrium. Think custom-designed kitchen cabinets and wardrobes by Poliform, bathroom and kitchen fittings by Zucchetti, and kitchen appliances by Gaggenau.

Behind the minimalist sophistication of the interiors lie depth of thought and impeccable attention to every detail, combining all the luxurious accourrements of modern living with the assurance of timeless value.



Balcony views angled towards Singapore Botanic Gardens.



Ground floor unit – offering a tremendous sense of space that fully opens out to your own private terrace and pool.







Rooftop infinity pool – immersing you in relaxation and tranquility overlooking the Singapore Botanic Gardens.

Site plans



- Guard House
 Arrival Drop-off

- 3 Bin Centre4 Outdoor Genset



- Rooftop infinity pool
 Outdoor grill and lounge
 Gym

Diagrammatics



	01	02	03	04	05	06	07	08	09	10	11	12	13
attic													
4th	D3	PH5-4F	PH5-4F	PH5-4F	PH2-2F	PH4-4	PH1-2	PH3-4	PH1-2	PH3-4	PH1-2	PH3-4	D2
	04-01	04-02	04-03	04-04	04-05	04-06	04-07	04-08	04-09	04-10	04-11	04-12	04-13
3rd	D3	D1	D1	D1	B1	B2	B3	B2	B3	B2	B3	B2	D2
	03-01	03-02	03-03	03-04	03-05	03-06	03-07	03-08	03-09	03-10	03-11	03-12	03-13
2nd	D3	D1	D1	D1	B1	B2	B3	B2	B3	B2	B3	B2	D2
	02-01	02-02	02-03	02-04	02-05	02-06	02-07	02-08	02-09	02-10	02-11	02-12	02-13
1st	B4G	D1G	D1G	D1G	B1G	B2G	B3G	B2G	B3G	B2G	B3G	B2G	D2G
	01-01	01-02	01-03	01-04	01-05	01-06	01-07	01-08	01-09	01-10	01-11	01-12	01-13

2 Bedroom

2-Bedroom

2-Bedroom (Ground level) 2-Bedroom (Ground level)

2-Bedroom 2-Bedroom (Ground level)

2-Bedroom (Ground level) 2-Bedroom Penthouse 2 Bedroom + Family Penthouse

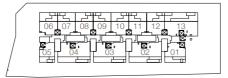
4-Bedroom (Ground level) 4-Bedroom (Ground level) 4-Bedroom Penthouse 4 Bedroom Penthouse

4 Bedroom

4-Bedroom

4-Bedroom 4-Bedroom

4 Bedroom + Family Penthouse





CLUNY PARK residence

Floor Plans

883 sqft

Kitchen

Swimming Pool

1 unit

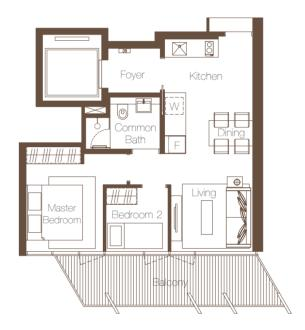
#01-05

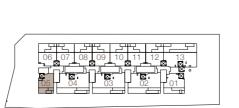
#02-05 #03-05 754 sqft

2 Bedroom

Type B1

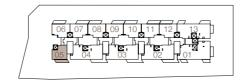
2 units







 \bigoplus^{N}



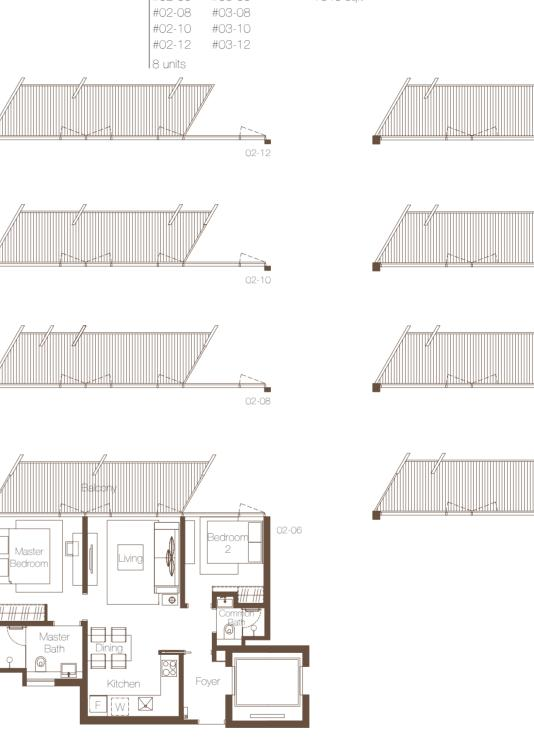
2 Bedroom (Ground Level)

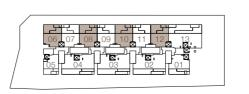
1,217 sqft

#01-06 #01-08 #01-10

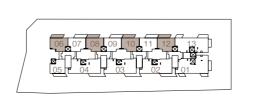
#01-12 4 units









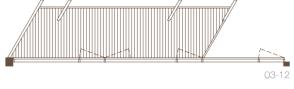


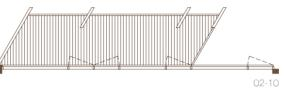


2 Bedroom


840 sqft

#02-06 #03-06















2 Bedroom (Ground Level)

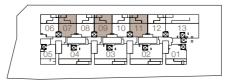
1,217 sqft

#01-07 #01-09

#01-09

3 units



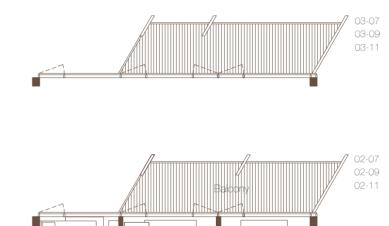




2 Bedroom

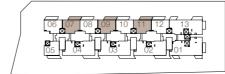
#02-07 #03-07 #02-09 #03-09 #02-11 #03-11

6 units



840 sqft





Type B4G

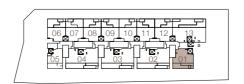
2 Bedroom (Ground Level)

1,174 sqft

1 _{1 unit}

#01-01







Type D1G

4 Bedroom (Ground Level)

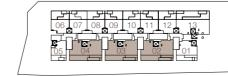
#01-02 #01-03 #01-04

3 units

Kitchen Dining Swimming Pool Planter

1,960 sqft




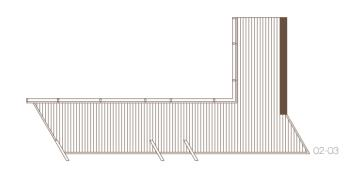




4 Bedroom (longer external wall) 1,594 sqft

#02-02 #03-02 #02-03 #03-03 4 units









Type D1 4 Bedroom 1,594 sqft

#02-04 #03-04 2 units



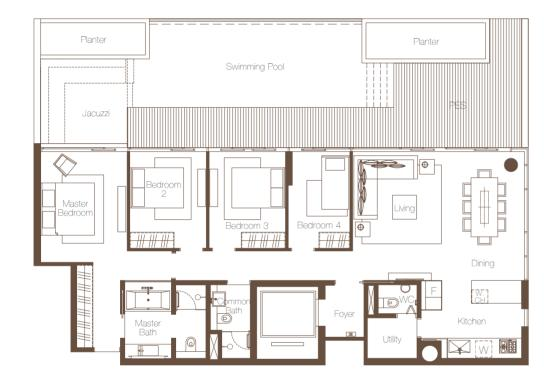


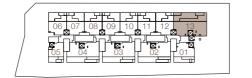
4 Bedroom (Ground Level)

2,347 sqft

#01-13

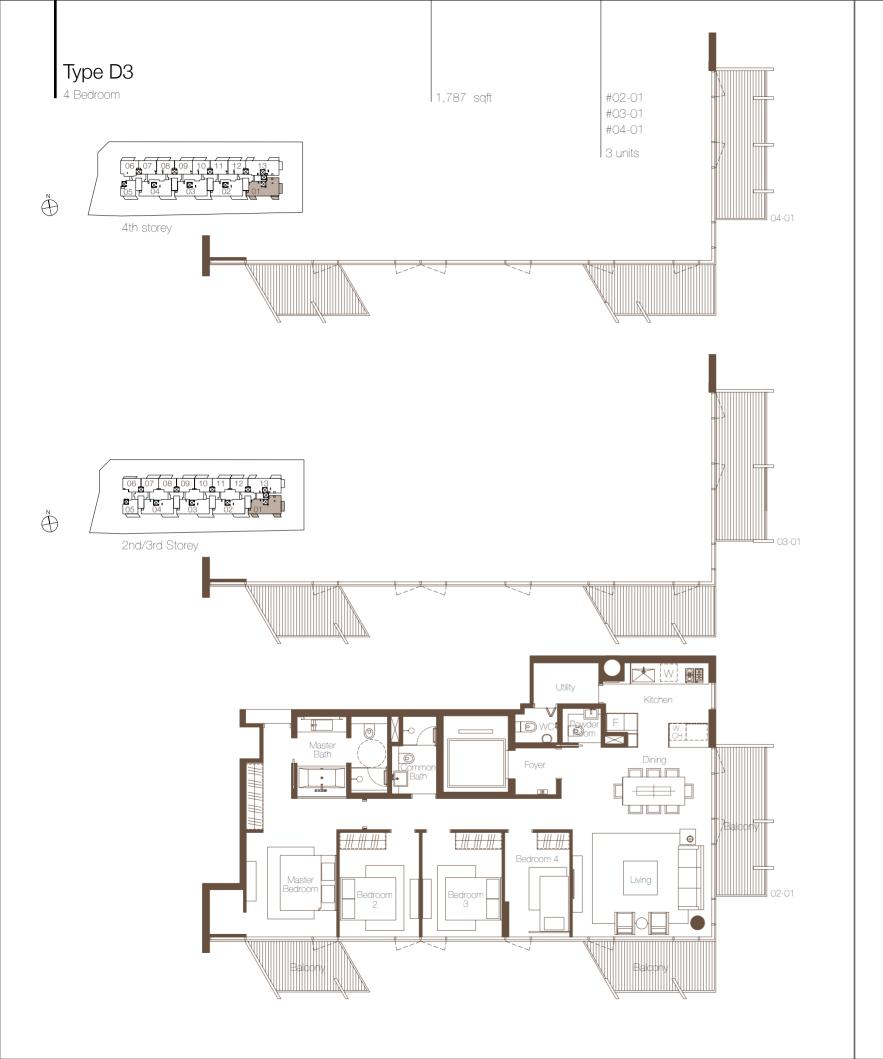
1 unit











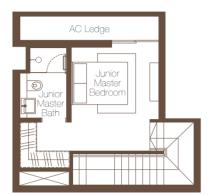
CLUNY PARK residence Penthouses

2 Bedroom Penthouse

1,249 sqft

#04-07 #04-09 #04-11

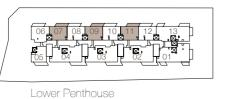
3 units

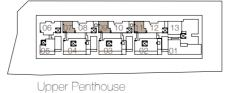


Upper Penthouse



Lower Penthouse







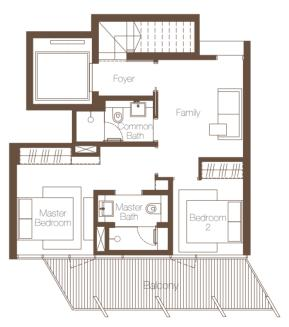
Type PH 2-2F
2 Bedroom + Family Penthouse

#04-05 1 unit 1,421 sqft

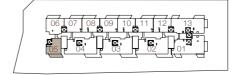
. .

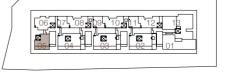


Upper Penthouse



Lower Penthouse





Lower Penthouse

Upper Penthouse

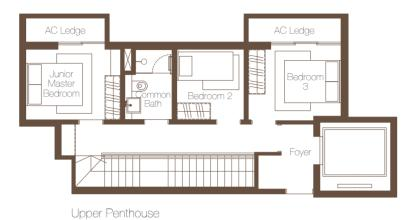
1,507 sqft

#04-08

#04-10

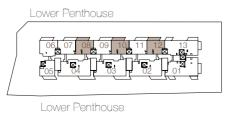
#04-12

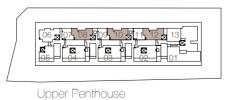
3 units





Lower Penthouse







#04-06 | 1,647 sqft

1 unit

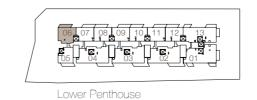
Type PH 4-4
4 Bedroom Penthouse

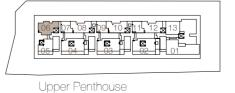


Upper Penthouse



Lower Penthouse

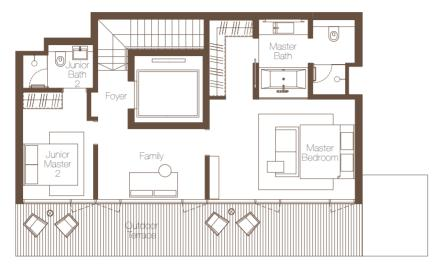




2,842 sqft

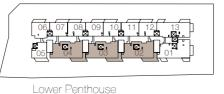
#04-02 #04-03

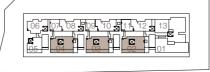
#04-04 3 units



Upper Penthouse







Upper Penthouse



Developer

Shelford Properties Pte Ltd

Architect

SCDA Architects Pte Ltd

Creative

Duet Design



8338 8280 / 8338 2028 www.clunyparkresidence.net

While every reasonable care has been taken in preparing this brochure and in constructing the models and sales gallery/showflats, neither the developer nor its agents will be held responsible for any inaccuracies or omissions. All statements are believed to be correct but are not to be regarded as statements or representations of fact. All information and specifications are current at the time of going to press and are subject to such changes as may be required by the developer. All plans and models are not to scale unless expressly stated and are subject to any amendments which are required or approved by the relevant authorities. Renderings and illustrations are artists impressions only and photographs are only decor suggestions and cannot be regarded as representations of fact. All areas and other measurements are approximate only and subject to final survey. The Sale and Purchase Agreement embodies all the terms and conditions between the developer and the purchaser and supersedes and cancels in all respects all previous representations, warranties, promises, inducements or statements of intention, whether written or oral made by the developer and/or the developer's agent which are not embodied in the Sale and Purchase Agreement.

Project Dotalla:

Developer: Shelford Properties Pte Ltd (UEN 199508936G). Developer's License No: C1043. Tenure of Land: Estate in fee simple. Location: MK 2 on Lots 1499T and 3756T Cluny Park Road. Expected Date of TOP: 15 September 2016. Expected Date of Legal Completion: 15 September 2019. Building Plan Approval No: A1387-00427-2012-BP01 dated 5 April 2013 A1387-00427-2012-BP02 dated 17 July 2013 and A1387-00427-2012-BP03 dated 31 July 2013.